OSTEOTEC

CONTENTS

Introduction Osteotec Team Headquarters Osteotec Polyganics 10 Arex® 14 BUSA® 20 ConMed 24 TriMed 28 48 Contact



OSTEOTEC

29 YEARS OF UNRIVALLED CHOICE FOR EXTREMITY SURGERY

Formed in 1993, Osteotec is a specialised supplier of extremity orthopaedic products offering Clinicians complete and comprehensive solutions in both the NHS and private healthcare sectors.

We are extremely pleased to be part of the NHS national framework agreement for orthopaedic joint replacement products.





OSTEOTEC TEAM

Head Office & Warehouse

- Head of Operations and Supply Chain Lee Burchell
- Quality & Regulatory Officer Edna Kurokawa
- Quality Assistant Diogo Da Silva
- Customer Service Michelle Le-Guilcher
- Customer Service Lyndsey Mowat
- Finance and Customer Services Assistant Nora Hopkins
- Warehouse Glen Waite
- Warehouse Billy Fraser
- Warehouse Rob Nosti

Sales Team

- Head of Sales
- National Sales Manager
- Business Development Manager
- Territory Manager
- Territory Manager
- Territory Manager
- 5 Sales Agents

OSTEOTEC

HEADQUARTERS

Head Office & Warehouse

Building 81 Greenham Business Park Newbury Berkshire RG19 6HW

New 4,000 sq ft offices and central distribution facility opened in Spring 2020



OSTEOTEC

OSTEOTEC PRODUCTS

Osteotec Silicone Finger Implant

A comprehensive solution for MCP and PIP joints affected by osteoarthritis.



Product Description

- The silicone finger is our own design and manufactured from high tear-resistant implant grade silicone.
- With its dorsal load transferring hinge design the product is simple, with precise instrumentation.
- The product comes in eleven evenly scaled sizes for a comprehensive anatomical fit.
- Confidence in over 16 years of clinical use.



Surgeon designed



Manufactured in the UK



Single tray instrumentation



Over 10,000 units sold globally



Global distribution opportunities



Sales sheet



Surgical technique



<u>Instructions for use</u>

Osteotec Concentric Bone Grafting System (CBG)

The instruments in the CBG System are designed to aid fusion of bones to reduce pain due to arthritis and /or correct deformity or instability.



Product Description

The instruments in the CBG System are designed to aid fusion of bones to reduce pain due to arthritis and /or correct deformity or instability. The device is indicated for use in:

- Wrist, Carpal, Metacarpal and Phalangeal fusion
- Ankle, Tarsal, Metatarsal and Phalangeal fusion
- Spine, Lumbar and Cervical fusion





Distribution opportunities throughout Europe



Surgical technique

ChiroKlip®

Preventing 'Needle Stick' Injuries for Patients and Staff.



Product Description

- A new concept in solving the perennial problem of protecting the protruding ends of K-wires. A powerful self-fixing disposable device developed in the UK.
- The butterfly-shaped clip is simple to use and protects the exposed end of the K-wire without using old fashioned and inefficient corks or strapping, or complicated instrumentation.



Surgeon designed



Manufactured in the UK



One size for all indications



Distribution opportunities throughout Europe



Sales sheet



Product Video

POLYGANICS


Polyganics Neurocap®



- NEUROCAP® is intended to protect a peripheral nerve end and to separate the nerve from the surrounding environment to reduce the development of symptomatic nerve-end neuroma.
- NEUROCAP® is a tubular device with one open end and one closed end.
- Dislocation of the nerve stump is prevented by suturing the nerve end into the cap. A hole at the sealed end of the tube allows easy fixation of the nerve stump with a suture to the surrounding tissue. This allows an effective capping technique without the necessity of drilling a hole into bones or sacrificing other tissue.



Polyganics Neurolac®



- NEUROLAC® nerve guides are indicated for reconstruction of a peripheral nerve discontinuity up to 20 mm in patients with a complete division of a peripheral nerve.
- NEUROLAC® nerve guides provide guidance and protection to regenerated axons and prevent ingrowth of fibrous tissue into the nerve gap during nerve regeneration from the proximal to the distal nerve stump of the transected nerve.
- Tension-less nerve repair offers optimal nerve healing.
 There is no need for autologous transplants, which eliminates donor site morbidity.
- NEUROLAC® nerve guides are designed to prevent kinking and collapse and early flexion of joints is feasible.



Polyganics Vivosorb®

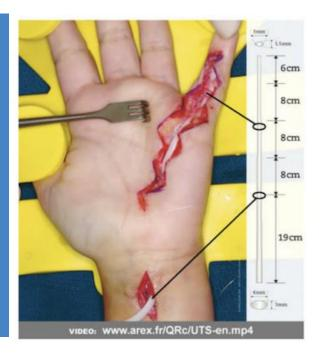


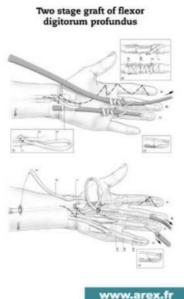
- VIVOSORB® is a flexible bioresorbable polymer film which is designed to separate opposing tissues throughout the critical healing process. It is very flexible facilitating the surgeon to optimally position the sheet during surgery.
- VIVOSORB® is made of 100% synthetic bioresorbable material (micro biologically safe) and can be used in a variety of soft tissue surgery applications.
- VIVOSORB® provides an effective barrier function enabling the tissue to regenerate without interconnective attachment.



Arex®

Arex® Universal Tendon Spacer





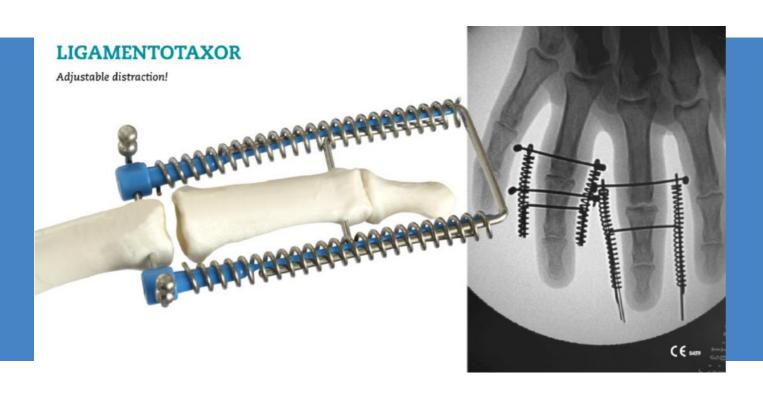
Product Description

- The Universal Tendon Spacer helps to restore the maximum anatomical space allowed by the digital canal, creating a pseudosynovial sheath as large as possible.
- It can also be used as physical support to reconstruct the digital canal.
- Made from High-Performance Silicone Elastomer, its oval cross-selectional area varies in dimension along the device length, meaning that only one size of the implant is needed.



Product Brochure

Arex® Ligamentotaxor



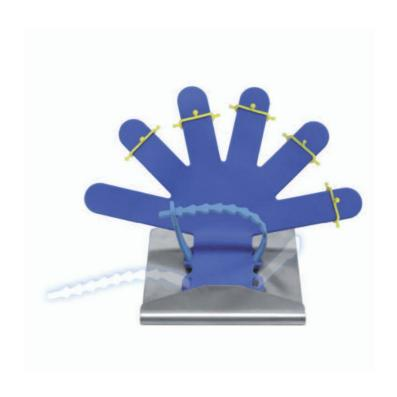
Product Description

- Dynamic External Fixation for Digital Articular Fractures.
- Adjustable distraction External fixator/distractor, allowing joint motion.
- Light, simple to use and flexible. The set comes with Manotte wire cutter and bender, and Alice Plier.



Surgical technique

Arex® CHIROBLOC 3



- A radiolucent, biocomposite (non lead), malleable device for hand surgery.
- Available in standard, large and child size.
- Compatible finger rings and forgetmenotTM finger tourniquets.



Arex® Manotte Cutter and Bender

A simple solution to cutting and bending K-Wires.



- A simple solution to cutting and bending K-Wires.
- For 1.00mm to 1.5mm K-Wires.
- Made of stainless steel.
- Guaranteed for 5 years (1 year for the jaws).

Arex® Alice Pliers



- A simple solution to cutting and bending K-Wires.
- For 1.00mm to 1.5mm K-Wires.
- Made of stainless steel.
- Guaranteed for 5 years (1 year for the jaws).

BUSA®

BUSA® Saw Blades



Product Description

These Large Bone Replacement Saw Blades are compatible with the following Original Equipment Manufacturers (OEMs):


- Stryker® Systems: 7, 6, 5, 4, 2000 and EHD.
- ConMed® Linvatec® Hall® Systems: Hall 50™,
 MPower®, PowerPro® and VersiPower® Plus.
- DePuy® Synthes® Systems: Battery Power Line II, Air Power Line System, Compact Air Drive II and Trauma Recon; all compatible with AO Couplings.
- Zimmer® Biomet® System: Universal; compatible with AO Coupling (Coming Soon!)

BUSA® Surgical Burs



- BUSA® Surgical Instrumentation also has a large variety of surgical burs in various shapes and sizes to meet your surgical needs available through Osteotec. This product line includes: standard, oral surgery and high speed burs.
- These surgical burs are designed for use in the following surgical applications: Neurosurgical, Orthopaedic, Oral/Maxillofacial and Plastic Reconstructive.

BUSA® K-Wires



- BUSA Surgical Instrumentation is proud to offer a comprehensive K-Wire product line. A versatile line of high-quality K-Wires are designed and manufactured to very rigid specifications.
- Fabricated from precision ground 316L implant grade stainless steel (ASTM F 138) and are subjected to strenuous inspection programs to assure exceptional results.

ConMed

ConMed TruShot® with Y-Knot®

All-In-One Soft Tissue Fixation System for Small Joints



Product Description

Specifically designed for small joint procedures, CONMED's TruShot all-in-one deployment technology is redefining efficiency & accuracy in the OR.

- All-In-One Delivery Eliminates Unnecessary Steps & Extra Time
- Drill guide, drill bit and anchor are combined into easy-to-use delivery system
- Reduces the risk of misalignment during drilling and anchor insertion
- Shallow Anchor Deployment Technology
- The configuration of the Y-Knot Shallow anchor requires only 10mm of tunnel depth
- Unique deployment mechanism deploys the anchor at the bottom of the tunnel to ensure secure fixation
- Allows anchor placement in areas of limited bone depth
- Developed for Small Joint Procedures with Leading Orthopedic Surgeons



ConMed MicroLink™ All-Suture Button

World's First All Suture Button



Product Description

The MicroLink™ All-Suture Button* combines a soft, all-suture construct with an efficient, reproducible technique for CMC suspensionplasty. The MicroLink System is comprised of accessories for precise tunnel drilling, efficient suture passing, and streamlining Trapeziectomies.

Soft, All-Suture Construct

• Conforms to native bone curvature for a stable, strong repair.1Low profile design may minimize post-operative irritation.

Simplification in Every Step

• MicroLink System contains accessory products to simplify and assist with Trapeziectomy and CMC Suspensionplasty. Trapezium Pin is compatible with power for easy insertion and features a laser line for indicating accurate drill depth into trapezium. McGlamry Elevator has beveled edges that allows for easy removal of soft tissue connected to trapezium bone. Suture Passing Drill is designed with a coined tip to combine tunnel drilling and suture passing into one efficient step with minimal bone removal. CMC Drill Guide assists with precise tunnel drilling while providing visualization externally and fluoroscopically.



HandStand™ Traction Tower

The HandStand™ Traction Tower is a state-of-the-art system for wrist arthroscopy, preserving classic CONMED Traction Tower® features and adding modern innovations to improve clinical efficiency and effectiveness.



Product Description

The HandStand™ Traction Tower takes all the features you loved about CONMED's TractionTower® and adds modern innovations. With improved maneuverability, sterile strapping, a more intuitive assembly, and a lightweight design, the HandStand™ Traction Tower is designed to ensure an easy day in the OR.

- Features and Benefits
- Designed for Optimal Flexion and ExtensionIntuitive Quick-Connect Assembly
- QuickCool™ Technology
- Sterile Traps and Straps
- Lightweight Design



TriMed



Volar Hook Plate

Engage, Lock and Control fragment rotation and translation.

- Slender, contoured plate with angled tines
- Volar ulnar rim and volar radial fragments
- Precision positioning instrumentation



Volar Buttress Pin™

Fragment Specific solution to fix extremely small or very distal volar rim fragments.

- Corrects dorsiflexed volar lip fractures
- Returns carpus in volar displaced rim fractures
- Controls fragment and offers articular buttress



Volar Bearing Plate™

Provides a simple, precise method of targeting distal fragments and assuring subchondral support.

- Edge-free contour
- Precise polyaxial placement
- Simple: Aim, Drill, Lock



Volar Fixed Angle Plate

The Fixed Angle Plate offers quick, reliable peg placement for simpler fractures.

- Edge-free contour
- Two distinct radial styloid peg holes
- Quick-Guide™ drilling option





Dorsal Hook Plate

Penetrate, Compress and Support column specific fragments.

- Control dorsal sigmoid notch fragments
- Buttress dorsal ulnar and dorsal radial column
- Precision positioning instrumentation



Dorsal Ulnar Pin Plate™

Fragment Specific solution with an interfragmentary K-wire locking the dorsal sigmoid notch fragment into place.

- Control dorsal ulnar (sigmoid notch) fragments
- Address fragments too small for standard plates
- Lower profile than standard dorsal plates



Dorsal Buttress Pin™

Fragment Specific device malleable to multiple fracture patterns yet rigid enough for early motion

- Extremely low profile
- Articular buttress
- Control dorsal rim and wall fragments









Radial Column Pin Plate™

A Fragment Specific implant that supports the radial column and helps restore radial inclination for intra-articular wrist fractures.

- Radial styloid and column support
- Restore radial indication
- Plate's contour directs forces to compress DRUJ



Radial Column Peg Plate

Anatomically reduces extra-articular fractures and corrective osteotomies.

- Distal and proximal locking options
- Coronal peg splay evenly distributes support
- Optional "kickstand" buttress screw





Radial Column Malunion Plate

Simple and reliable template for corrective radial malunions.

- Extra-articular malunions
- Simple intra-articular deformities
- Restore radial inclination, volar tilt and radial length



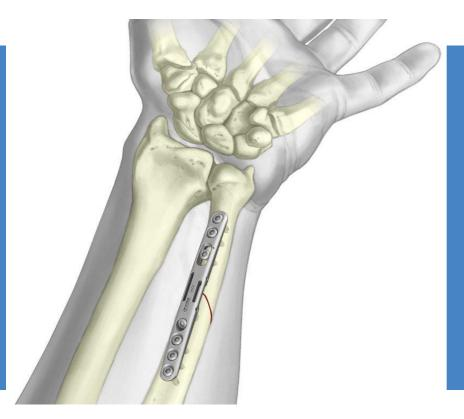
Bridge Plate

Internal distraction plate controls unstable comminuted distal radius fractures.

- Limited contact design
- Ease of insertion with tapered, edge-free contour
- Proprietary plate insertion tool

TriMed Ulnar Osteotomy System

Get controlled compression with TriMed's Ulnar Osteotomy System for Upper Extremity bone fixation. Can be used with a single reference point surgical technique.



Ulnar Osteotomy Compression Plate

Merging the plate, cutting guides and compression tool lead to a precise, reproducible result.

- Precise parallel cuts
- Controlled compression of the osteotomy
- Single reference point surgical technique

TriMed Cannulated Screw System

TriMed's Cannulated Screw System for the fractures of the hand, wrist use 1.7, 2.3, 3.0, 3.5mm locking screws, available as headless or headed.



Headless 1.7, 2.3, 3.0, 3.5 Screws

Headless, cannulated, compression screws.

- Screw size = thread Ø 1.7mm, 2.3mm, 3.0mm, 3.5mm
- One tray houses modular caddy for each screw size
- All screws sizes available in tray, makes screw selection faster and easier

Headed 1.7, 2.3, 3.0, 3.5 Screws

Headed, cannulated, compression screws.

- Screw size = thread Ø 1.7mm, 2.3mm, 3.0mm, 3.5mm
- One tray houses modular caddy for each screw size
- All screws sizes available in tray, makes screw selection faster and easier





TriMed Fusion Cup



Product Description

Fuse multiple carpal or tarsal bones with a 360° locking bridge plate.

- PEEK material has modulus similar to cortical bone
- Screws lock into the plate
- Radiolucency assures optimal screw placement







TriMed Total Wrist Fusion Plate



Product Description

A proven technology with augmented instrumentation.

- Proprietary tool augments compression through the joint
- Biplanar, offset screws create a stiffer construct

TriMed Scaphoid Screw



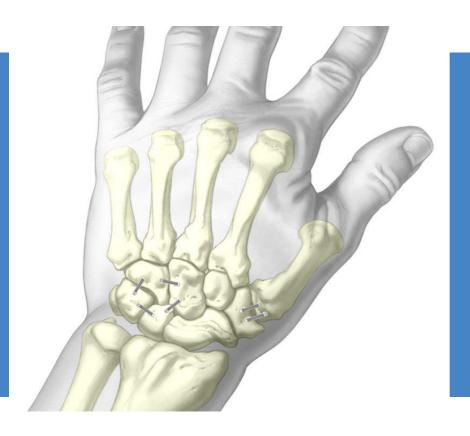
Product Description

A dedicated scaphoid fracture management system.

- Screw Size: 3.0mm
- Short and long thread screw options
- Scaphoid Specific reduction and preparation instruments



TriMed Staples System



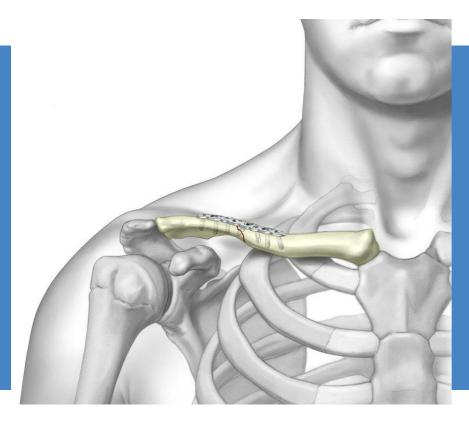
Product Description

Superelastic Nitinol staple offers continuous, dynamic compression during healing.

- No heating or cooling required for compression
- Various sizes with symmetrical and asymmetrical designs
- Used for fractures, osteotomies and fusions of small bones in the hand and foot

TriMed Clavicle Fixation System

Clavicle Fixation Systems for optimizing fracture recovery. Find out more about TriMed's Open Reduction Internal Fixation systems for Clavicle fractures.

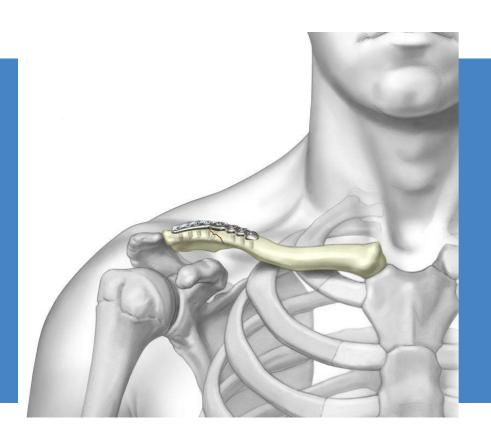


Superior Midshaft Clavicle Plate

Plate and hole options that match fracture location and fracture type.

- Compression glide and locking hole options
- Anterior and Superior plating options

TriMed Clavicle Fixation System

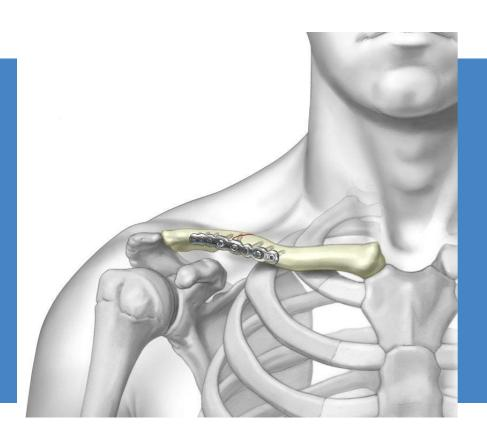


Superior Lateral Clavicle Plate

Superior lateral plate and screw hole options that match fracture location and type.

- Limited-contact plate design
- Compression, glide and locking hole options
- Offset screw hole trajectories for mechanically stable fixation

TriMed Clavicle Fixation System



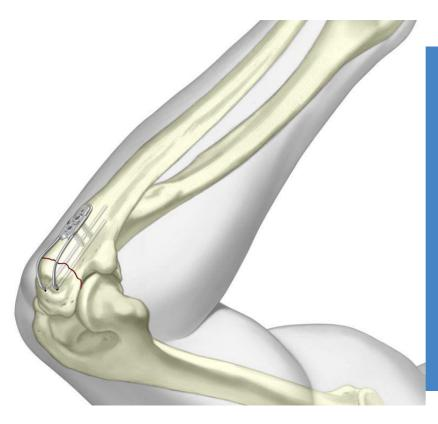
Anterior Clavicle Plate

Anterior plate and screw hole options that match fracture location and type.

- Limited-contact plate design
- Compression, glide and locking hole options
- Support use of a lag screw technique

TriMed Elbow Forearm System

Discover the fracture fixation technology of tomorrow with TriMed's Elbow Forearm System. Read about Olecranon Sleds, Hook Plates, and Forearm Plates.



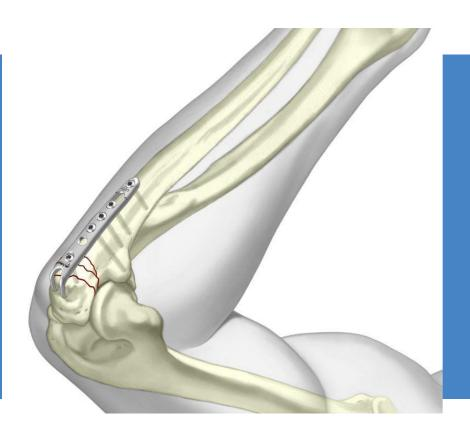
Olecranon Sled®

A one-piece tension band indicated for simple two-part fractures or olecranon osteotomies.

- Low profile
- Single continuous loop prevents hardware backout
- Compression intrinsic to the device



TriMed Elbow Forearm System

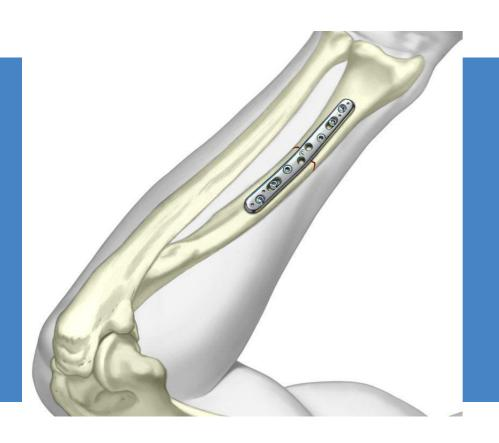


Olecranon Hook Plate™

Hooks deeply penetrate olecranon to prevent rotational and translational movement.

- Minimizes proximal soft tissue damage
- Proximal 90-90 fixation
- Cortical or Locking Screw options

TriMed Elbow Forearm System



Forearm Plates

Pre-contoured plating system that's ideal for forearms.

- Pre-contoured plates match varying forearm anatomy
- Biplanar, offset screws make a stiffer construct
- Proprietary tool delivers unrivaled compression



TriMed Scaphoid Screw

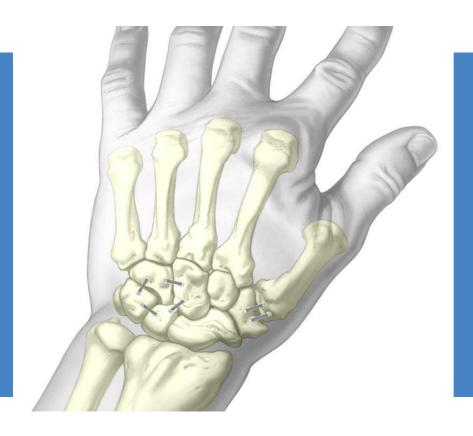


A dedicated scaphoid fracture management system.

- Screw Size: 3.0mm
- Short and long thread screw options
- Scaphoid Specific reduction and preparation instruments



TriMed Staples System



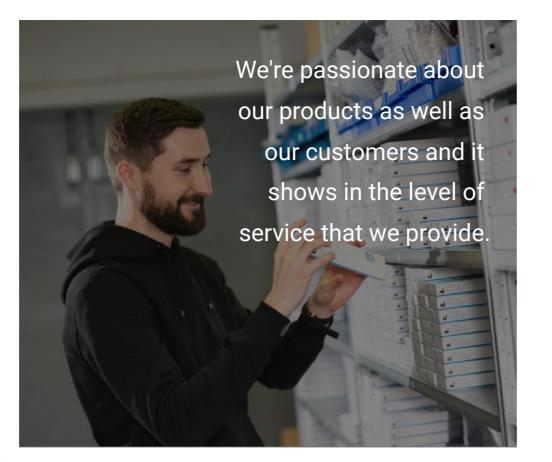
Superelastic Nitinol staple offers continuous, dynamic compression during healing.

- No heating or cooling required for compression
- Various sizes with symmetrical and asymmetrical designs
- Used for fractures, osteotomies and fusions of small bones in the hand and foot



CONTACT US

Our friendly customer service team are always ready to assist you.





OSTEOTEC

